



March 20th is ASEF's
Spring Giving Day

Give Where Your
Heart Is

Hours of Giving Back



IN THIS ISSUE:

It's a Wrap on a Wonderful Year: Letter from the Chair	2
2016 Annual Appeal Summary	3
News and Upcoming Events	4
Your Gifts in Action: How an ASE Research Grant Changed the World of Cardiology	5
Celebrating Cardiovascular Ultrasound Research at the 2017 Gala	6
Your Gifts in Action: Guideline Implementation and Dissemination	7
Images from the Heart Photo Exhibition: Give Us Your Best Shot	8
Thank you to our 2016 Annual Appeal Investors	9

It's a Wrap on a Wonderful Year: A Time for Gratitude and Anticipation!

Jose Banchs, MD, FASE, 2016-2017 ASE Foundation Annual Appeal Committee Chairman

s we bid farewell to a very successful 2016 and move forward into the New Year, the ASE Foundation would like to thank the Foundation Committee for their efforts in achieving so many important milestones. Please join me in expressing appreciation to my co-chair, David Rubenson, MD, FASE, and our team members: Craig Fleishman, MD, FASE; Edward Gill, MD, FASE; Georgeanne Lammertin, MBA, RCS, RDCS, FASE; Elizabeth McIlwain, MHS, RCS, FASE; Navin Nanda, MD; Bharatbhushan Patel, RDCS, FASE; Peter Rahko, MD, FASE; Vincent Sorrell, MD, FASE; Douglas Shook, MD, FASE; Matt Umland, RDCS, FASE; Lissa Sugeng, MD, MPH, FASE; and Mani Vannan, MD, MBBS, FASE. I have a special mention for our immediate past chair, Thomas Ryan, MD, FASE who always has been a great model. I admit I was not thrilled initially at the thought of filling this position after someone like him but after having a few 1:1 conversations with him I felt so comfortable with his advice and permanently smooth manner, that in my mind I think I remember those conversations as if they happened in my living room recliners, head back, and with drinks in hand.

The guidance in moving our mission forward has been invaluable, and it is, in part, through the committee's efforts at fundraising that we came very close to our most ambitious Annual Appeal goal

Our members really came through for the ASEF on Giving Tuesday. (I call it "Super Giving Tuesday")! Thank you to the 88 donors who donated a record-breaking total of \$20,320 in 24 hours. ever, raising \$228,682. We will target your priorities in allocating these funds! The pie chart (page 3) shows a breakdown of the areas that you chose to benefit from your gifts to the 2016 Annual Appeal.

Our members really came through for the ASEF on Giving Tuesday (I call it "Super Giving Tuesday")! Thank you to the 88 donors who donated a record-breaking total of \$20,320 in 24 hours, doubling our original goal of raising \$10,000 in just one day! Drs. Kaul, Klein, Rigolin, Wiegers, and Weissman joined me in making early pledges to match the first \$6,500 raised, so I'd like to shout out to them as well. And a special thanks to the Chinese American Heart Association (CnAHA) for their generous contribution. This was the best Giving Tuesday ever for us! Each year we've doubled the amount raised in the previous year, a trend that we hope will continue as we move forward into ever more ambitious projects. I feel as this day is now cemented in our calendars moving forward as one of the most important and productive of our appeal.

In 2016 we were fortunate to be the recipients of a grant from the Edwards Lifesciences' Every Heartbeat Matters program for our medical mission work. A \$30,000 grant supported our work in the Philippines, Kenya, and China, and we're very excited to announce that Edwards has committed to a grant of \$50,000 to support missions in China and Vietnam in 2017.

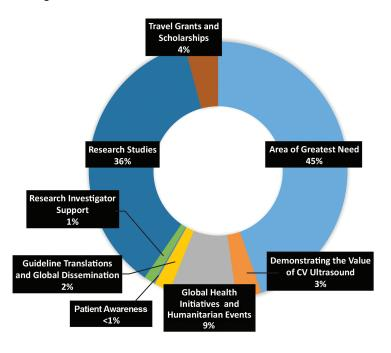
As we look back at the success of our missions in 2016, a warm thank you goes to their leaders. For our July mission to Legazpi City, Albay, Philippines, they were ASE Foundation representative David Adams, ACS, RCS, RDCS, FASE; Philippine Heart Association Bicol Chapter representative Narciso Thad S. Ciocson, MD; U.S. Navy Commander David Krause, MD; and Philippine Society of Echocardiography representative Edwin S. Tucay, MD. A September mission to Xi'an, China, was led by Cynthia Taub, MD, FASE, and Liwen Liu, MD, of Xijing Hospital. Finally, a September mission to Eldoret, Kenya, was led by Michael C. Foster, RCS, RDCS, FASE; Gregory Tatum, MD, FASE; and Myra Maghasi, MD, of our local partner Moi Teaching and Referral Hospital.

So what are we looking forward to for 2017? First, there's a mission to Cuba planned for April! June's Scientific Sessions will include a number of ASEF initiatives, from a CV Challenge in which attendees can compete for prizes while improving their cardiovascular health, to the 8th Annual Research Awards Gala. a red-carpet event to be held at Baltimore's Hippodrome Theatre at the France-Merrick Performing Arts Center on June 3. And, in addition to a wide array of scholarships and travel grants, the winners of two new awards will be announced at this year's Scientific Sessions. The annual Katanick Scholarship Award includes a \$1,000 student scholarship for the highest ranking student sonographer candidate nominated for ASEF scholarship awards and up to \$500 in travel reimbursement to attend the ASE Scientific Sessions. It honors the legacy of Sandy Katanick, RN, RVT, CAE, who retired as CEO of the Intersocietal Accreditation Commission after over 25 years of service. The Adams Global Service Award recognizes David B. Adams, ACS, RCS, RDCS, FASE, who contributed to the success of the ASEF humanitarian missions with his international mission experience, clinical skills, and leadership abilities. He retired from Duke University Medical Center, Durham, NC in November 2016. Beginning this year, a \$1,500 travel grant award will be presented on an annual basis to one sonographer mission volunteer.

In summary, this was another great year for the Foundation and the future continues to be extremely bright; I look forward to sharing my gratitude in our upcoming sessions in person.

2016 Annual Appeal Summary

The ASE Foundation met 91% of its \$250,000 fundraising goal for the 2016 Annual Appeal, raising \$228,682. Donors allocated their gifts as follows:



In addition to the 2,912 donors who contributed to the Annual Appeal (see pages 9-11), we are honored to thank the following partner organizations:

2016 Annual Appeal Supporters

Cardiovascular Credentialing International Chinese American Heart Association Greater Houston Echo Society

Massachusetts General Hospital

Mayo Clinic

MedStar Health

National Board of Echocardiography, Inc.

Northeast Ohio Cardiac Imaging Association

Oregon Health & Science University

Western Washington Society of Echocardiography

2016 Annual Appeal Partner

Intersocietal Accreditation Commission

2016 Partners in Care

Financial grant support, in-kind equipment, and logistical arrangements for global health events.

Edwards Lifesciences Foundation

Central China, September 2016

Xijing Hospital, Xi'an

Yan'an People's Hospital, Yan'an

Ainuo Foundation

Eldoret, Kenya, September 2016

AMPATH Consortium

Bay Labs, Inc.

Duke Hubert-Yeargan Center for Global Health

Hitachi Aloka Medical America, Inc.

Moi Teaching and Referral Hospital, Eldoret

Terason

Toshiba America Medical Systems

Legazpi City, Philippines, July 2016

Bicol Regional Training & Teaching Hospital, Legazpi City

BioSolutions / GE Healthcare

HealthSolutions Inc. / SIEMENS Healthineers

Philippine Heart Association

Philippine Society of Echocardiography

Respicare Ent. / Mindray

RG Meditron Inc. / Hitachi Aloka Medical

U.S. Navy's 2016 Pacific Partnership

In-kind Research Support for the World Alliance Societies of **Echocardiography (WASE) Normal Values Study**

Intelemage

MedStar Health

TOMTEC IMAGING SYSTEMS GMBH

University of Chicago

Ongoing Support through Multi-Year Grants for Scholarships and Travel Grants

Elsevier Inc.

National Board of Echocardiography, Inc.

TOMTEC IMAGING SYSTEMS GMBH

UltraEcho, Ltd.

Looking Ahead

100% of every dollar donated to the 2016 Annual Appeal will go back out into the field in 2017. Thanks to you, this year the Foundation will be able to:

- Support 46 educational scholarships and travel grants for young echo practitioners.
- Implement three global health events in Cuba, China, and Vietnam, providing clinician training and direct patient care.
- Host four live webinars based on new ASE Guidelines, as well as translate those guidelines into multiple languages and disseminate them globally.
- Enhance patient awareness of echo by creating patient summaries for new ASE Guidelines.
- Fund one research grant on the role of echo in structural heart disease.
- Complete the WASE global research project to determine normal chamber quantification values across the world.

Every gift is meaningful. Every contribution makes a difference. Together, we will continue to make a world of difference in 2017!

NEWS & EVENTS



March 20 - Spring Giving Day

March 31 – Deadline for Photo Submissions for the 2017 Images from the Heart Exhibition (see page 8)

April - ASEF Global Health Event in Havana, Cuba (visit ASEFoundation.org/Cuba)

April 1 - Deadline to apply for the ASEF's 2017 Council Travel Grants (visit ASEFoundation.org/Council-Travel-Grants)

April 16 - Deadline for 2017 Mission Volunteer Applications (visit <u>ASEFoundation.org/Volunteer</u>)

June 3 – 8th Annual Research Awards Gala in Baltimore, MD (see page 6)

November 28 - Giving Tuesday

Call for Volunteers for 2017 Global Health Events Closes April 16

The Foundation is now accepting volunteer applications for two global health events this fall. Teams will be working in Xi'an, China in September, and Hanoi, Vietnam in October. Both physician and sonographer volunteers are needed to participate in these events. If you would like to learn more about these opportunities, visit ASEFoundation.org/Volunteer. If you can fulfill the requirements listed and are interested in applying to volunteer, please complete and submit the applicable volunteer application form.

We are continuously impressed by the incredible generosity and enthusiasm of our community for this type of volunteerism. Thank you for helping us make a world of difference!


Council Travel Grants Available: Application Closes April 1

Don't miss your opportunity to apply for a 2017 ASE Foundation Council Travel Grant. These \$1,000 travel grants for trainees support attendance at the ASE Annual Scientific Sessions, which will be held June 2-6 in Baltimore, Maryland. To apply, contact nread@asecho.org for instructions.

COMPETE WITH YOUR FEET – Join the ASEF Cardiovascular Challenge in June

Get moving with the ASE Foundation! Plan now to attend this summer's Scientific Sessions in Baltimore, MD. While you are there, you can sign up to participate in a cardiovascular health competition during the meeting. ASEF is highlighting physical activity, which can dramatically lower an individual's risk of cardiovascular disease, improve mental health, and lower the risk of obesity-related diseases. This "pedometer challenge," sponsored by Studycast, is designed so attendees visit key areas around the convention center that display step targets. Participants record steps taken each day and compete to log the most steps. Each day's tally will be displayed at the ASE Foundation booth so the participants can check in on their competition. Great prizes, like a free hotel room, will be awarded to the top three participants with the most steps, so don't forget to pack your walking shoes!





Your Gifts in Action: How an ASE Research Grant Changed the World of Cardiology – Role of TEE Guided Cardioversion in Atrial Fibrillation

recently returned from the EuroEcho Imaging 2016 meeting in Germany and have been reflecting on the story they wrote about me entitled "Prof. A Klein: A look at his life and his achievements and into the future of imaging in atrial fibrillation." I vividly remember how my interest in this field was kick-started by a small but important ASE Outcomes Research Award from 1998 about the cost-effectiveness of Transesophageal Echocardiography (TEE) to guide electrical cardioversion in patients with atrial fibrillation: the ACUTE trial. This grant helped in publishing the lead article in the New England Journal of Medicine in May 2001, which has significantly changed clinical practice in cardiology.

My journey began in the early 1990s when at an ASE Scientific Session, I noted the potential of TEE in imaging the left atrial appendage (LAA), the source of blood clots in atrial fibrillation (AF). My hypothesis was that by imaging the LAA for blood clots in these high-risk AF patients, the risk of stroke could be lowered by not cardioverting these patients and thus avoiding thromboembolism. I returned home very excited about this theory. Subsequently, on the imaging hospital service at Cleveland Clinic, I had a patient with atrial fibrillation of unknown duration that needed a cardioversion. At that time, I advocated a new and expedited strategy to cardiovert the patient with the TEE-guided approach by imaging the LAA, compared to the conventional approach of prescribing warfarin blindly for at least three to four weeks before cardioverting the patient, thus delaying the cardioversion.

That discussion led to the initiation of an IRB proposal to compare the two strategies and a pilot study was performed about the feasibility of this new approach, which was published in the *Annals of Internal Medicine* in 1996. Our group at the Cleveland Clinic discovered that the TEE-guided approach needed to have full anticoagulation at the time of the cardioversion and for at least seven days after because of the potential for stroke due to stunning of the left atrium and left atrial appendage after the cardioversion. Because of this early success, we sought funding to do a multicenter study and applied for several grants including the ASE outcomes award, an AMA grant and an unsuccessful NIH grant.

With limited funding and a lot of enthusiasm, we were able to perform a large clinical trial worldwide of 1,222 patients comparing a TEE-guided cardioversion approach to a conventional approach. We found that the TEE-guided approach was safe and feasible and a clinically reasonable alternative to the conventional approach of cardioversion of AF; this landmark study was published in the *New England Journal of Medicine* in 2001. We went on to publish many sub-studies including the cost effectiveness of this new approach, six month follow-up and quality of life change.



Contributed by Allan L. Klein, MD, FASE, ASE President (2016-2017)

The ACUTE trial has led to implementation of the TEE-guided approach in the current CHEST and AHA/ACC guidelines for the management of cardioversion of atrial fibrillation.

Currently, imaging is playing an important role in AF whether using echo, cardiac CT, MRI, intracardiac echo or fusion imaging. My major interest in the field is the role of TEE in pulmonary vein isolation (another ASE outcomes award), the new LAA closure devices as well as strain imaging to assess LA function after pulmonary vein ablation.

Throughout my 27 year career, I have been very thankful for this ASE outcomes award, which not only helped me develop professionally but also helped shape clinical

practice today in the management of atrial fibrillation. Currently it is estimated that well over 60-70% of clinicians are using the TEE-guided approach to cardioversion of AF. With the

Throughout my 27 year career,
I have been very thankful for
this ASE outcomes award, which
not only helped me develop
professionally but also helped
shape clinical practice today in the
management of atrial fibrillation.

establishment of the ASE Foundation in 2003, our organization has continued to impact the field through research awards, scholarships, travel grants, and humanitarian missions. My story is proof that even a small grant from the ASE and ASEF can make a world of difference in cardiology!

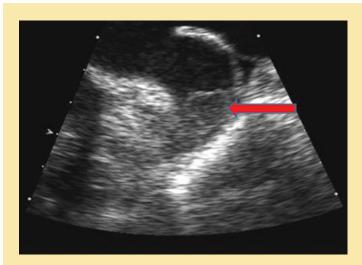


Figure: Detection by TEE of a LAA clot (arrow) in a 55 year old patient with AF. The cardioversion was cancelled due to the finding of the clot.

Celebrating Cardiovascular Ultrasound Research at the 2017 Gala

e are rolling out the red carpet for ASEF's "Opening Night" on Saturday evening, June 3 at the Hippodrome Theatre where the spotlight will shine bright on our 2017 Award Recipients. We hope to see you there in your red carpet best!

The Hippodrome was built in 1914 as a vaudeville and movie house. The theatre has been carefully restored to its original grandeur and will provide guests with a fascinating back-drop for the evening festivities. Attendees will have an opportunity to

network on the main stage during the cocktail hour, and return for a nightcap and dancing at the end of the evening. Dinner will be held in an adjoining ballroom, beautifully decorated for the occasion.

Registration is now open for tables and individual ticket sales. Visit <u>ASEFoundation.org/Gala</u> to reserve your seat. A portion of each table or ticket sale is considered a charitable tax donation to the ASE Foundation's 2017 Annual Appeal.



2017 ASE Stars of the Evening

Council on Pediatric & Congenital Heart Disease Founders Award

Jean-Claude Fouron, MD, FRCP(c), CM, OQ, Emeritus Professor University of Montreal, Montreal, QC, Canada

Meritorious Service Award

Alan S. Pearlman, MD, FASE University of Washington Medical Center, Seattle, WA

Outstanding Achievement in Perioperative Echocardiography Award

Robert M. Savage, MD McLeod Healthcare System, Florence, AL

Physician Lifetime Achievement Award

William J. Stewart, MD, FASE Cleveland Clinic, Cleveland, OH

Richard Popp Excellence in Teaching Award

Muhamed Saric, MD, PhD, FASE
New York University Medical Center, New York, NY

Sonographer Lifetime Achievement Award

Margaret M. Park, BS, ACS, RDCS, RVT, FASE Cleveland Clinic, Cleveland, OH The Foundation also invites you to join our current 2017 Table Captains (Benefactor Level). A table at this level receives prime seating for 10, recognition in the event program, a listing on the ASEF website, and a listing in a group ad recognizing your support in the ASE Scientific Sessions Final Program.

Thank you to this year's Table Captains!

Edward Gill, MD, FASE; Richard Grimm, DO, FASE; Rebecca Hahn, MD, FASE; Sanjiv Kaul, MD, FASE; Allan Klein, MD, FASE; Vera Rigolin, MD, FASE; Geoffrey Rose, MD, FASE; Raymond Stainback, MD, FASE; Lissa Sugeng, MD, FASE; and Neil Weissman, MD, FASE.

The National Board of Echocardiography is also supporting the Gala with the purchase of an Advocate Level table and sponsoring the onsite photo booth and DJ.

If you would like more information on becoming a Table Captain or other registration questions, please contact Mary Alice Dilday at gala@asecho.org or by phone at 919-297-7188.

Your Gifts in Action: ASE Guideline Implementation and Dissemination — Pursuing a Worthy Goal

s it enough to simply write guideline documents, or should we also be providing tools to implement and disseminate the guidelines? What tools should we provide? Those are the questions ASE routinely considers, and the answers change over time with new technology, resources, and international partners.

Implementation

Posters, apps, pocket guides, and webinars are useful tools to assist with the adoption and implementation of ASE recommendations. In addition, the writing groups are working to make the guideline documents more user-friendly, with the help of tables, algorithms, illustrations, and videos, as well as the list of "key points" you will find at the end of each section in the most recent documents. Cases will soon be available on ASEcho.org as a supplement to upcoming documents, starting with the Native Valvular Regurgitation document coming this spring.

Dissemination

USB drives allow us to easily place all the guideline documents on a device the size of your thumb nail for easy access (a popular ASE giveaway at meetings worldwide). The newly organized guidelines page on ASE's main website, ASEcho.org/Guidelines, gives you the most up-to-date documents (check out the new search tool!), and you can visit onlinejase.com as well for quick access (guidelines tab at the top of the home page). Guideline documents at both websites are available for all members of the medical community without password protection. To allow the worldwide medical community to better understand and implement the ASE recommendations, why not make them available in their languages? We're doing just that, with translations provided by physician and sonographer volunteers in their native languages. You will find these translations at ASEcho.org/Translations.

Your contributions to the ASE Foundation allow the guideline documents and supporting tools to be implemented and disseminated globally. Translated ASE guideline posters can be found on the walls of echo labs from China to Cuba. We annually recruit our international members at ASE's Scientific Sessions to record translations of our guideline webinars, then post them on




Drs. Arnaldo Rabischoffsky (Brazil) and Vera Rigolin, ASE President-Elect, collaborated in June to record a Portuguese translation of ASE's LV Diastolic Function webinar.

YouTube, WeChat, or the websites of our International Alliance Partners. A recent flurry of translation activity from Chinese and Chinese-American physicians and sonographers has resulted in a total of 34 Chinese translations!

Continuously improving the global dissemination and implementation of quality cardiovascular ultrasound for improved patient care worldwide is an ambitious but worthy goal. With your support, it is a goal we will continue to pursue.



Chinese translations of ASE guideline posters were distributed at the ASEF global health initiative in central China.



ASE's LV Diastolic Function poster has already been translated to Spanish in preparation for the ASEF educational event in Cuba.

IMAGES FROM THE HEART: Touching Lives, Bridging Cultures

A Curated Photo Exhibit by the American Society of Echocardiography Foundation Give Us Your Best Shot!

Photo entries will be accepted February 1 – March 31, 2017*

n recent years, we have been inspired by photographs taken by ASE members while traveling the world to participate in various humanitarian events. As ASE members, there is no doubt that you excel at taking images of the heart. Now we would like to give you the opportunity to share the images you've taken from the heart. Perhaps you took a special photo of a child you met along the way, the chaos of traffic in India, a marketplace in China, daily life in Hanoi, or a new group of friends in Argentina. We invite you to share these heartfelt memories (and tell us what they mean to you) for a special photography exhibit to be held during ASE 2017 in Baltimore, June 2-6, 2017.

Theme: Photographs taken while the photographer was participating in humanitarian or training events that were medical in nature. The photographs themselves need not be medically themed, but may capture faces of people met along the way, landscapes, cultural observations, etc. If you do submit a photograph of a patient examination, we ask that you be respectful in protecting the privacy and dignity of the patient.

Entry Rules: The ASEF photo exhibit is open to entries by all members of the American Society of Echocardiography, regardless of whether the medical humanitarian event was sponsored by ASEF or another non-profit/NGO organization. Non members who participated in an ASEF-sponsored humanitarian event may also submit entries.

*The photo entries will be accepted electronically February 1 – March 31, 2017. Entries from the ASEF April 2017 event in Havana will have an extended deadline of April 30, 2017. All images must have been photographed no earlier than January 2012.

Up to 26 entries, selected by an external curator, will be matted and displayed in a photo exhibit during ASE 2017 in Baltimore. All other qualifying entries will be displayed electronically during ASE's Scientific Sessions in Baltimore. You do not need to be present at the ASE 2017 to participate. The photo display may also be available as a traveling photo exhibit following the June 2017 meeting.

For complete information about this exhibition and to enter, please visit <u>ASEFoundation.org/imagesfromtheheart</u>.







Photos shown here were included in the 2016 curated exhibit.

THANK YOU S

The ASE Foundation proudly recognizes and thanks these individuals for their leadership and support of the 2016 Annual Appeal. Every gift is meaningful. Every contribution makes a difference. Together, we will continue to make a world of difference in 2017.

LEAD INVESTORS

Physicians \$2,000+ All others \$1,000+

David Adams, ACS, RCS, RDCS, FASE

Jose Banchs, MD, FASE**

Merri Bremer, EdD, RN, RDCS, ACS, FASE

Keith Collins, MS, RDCS, FASE

Deborah Creighton, RDCS, RVT, FASE – In memory of my parents, Robert & Jean Creighton. So grateful for the awesome education they provided for me.

Craig Fleishman, MD, FASE

Stefanie Fry, MD, FASE

Edward Gill, MD, FASE

Rebecca Hahn, MD, FASE

Brian Hoit, MD, FASE

James Kirkpatrick, MD, FASE

Allan Klein, MD, FASE

Peg Knoll, RDCS, RCS, FASE

Georgeanne Lammertin, MBA, RCS, RDCS, FASE

Stephen Little, MD, FASE

Joan Main, BS, RDCS, MBA, FASE**

Sunil Mankad, MD, FASE**

Rick Meece, ACS, RDCS, RCIS, FASE

Fletcher Miller, Jr., MD, FASE

Navin Nanda, MD Jae Oh. MD. FASE

Bharatbhushan Patel, RDCS, RVS, RDMS, FASE

Jaydev Patel - On behalf of the Patel Family Foundation.

Vera Rigolin, MD, FASE

Geoffrey Rose, MD, FASE

Samuel Siu, MD, FASE

Raymond Stainback, MD, FASE

Lissa Sugeng, MD, MPH, FASE**

Jamil Tajik, MD, FASE

Susan Wiegers, MD, FASE

VISIONARY INVESTORS

Physicians \$1,000+ All others \$500+

Devendra Amin, MD

Ford Ballantyne, III, MD

Mark Berry, DO, FASE

Hollie Carron, RDCS, FASE

Edward Gibbons, MD, FASE – In honor of Ned Weyman, for fellowship training followed by 30 years of exciting

echo practice. Thanks.

Linda Gillam, MD, FASE – *In memory of Richard E.*

Kerber, MD, FASE.

Yvonne Gilliland, MD, FASE

Suzanne Golz, MS, RDCS - In honor of ASEF Kenya.

Sanjiv Kaul, MD, FASE

Steven Lester, MD, FASE

Jonathan Lindner, MD, FASE

Sherif Nagueh, MD, FASE

Joan Olson, BS, RDCS, RVT, FASE

Maryellen Orsinelli, RN, RDCS, FASE

Alan Pearlman, MD, FASE - In memory of

Richard E. Kerber, MD, FASE, a valued colleague, a good friend, and an even better person.

Patricia Pellikka, MD, FASE

Julio Perez, MD, FASE - In honor of Jose Banchs, MD,

FASE, Houston, TX.

Sue Phillip, RCS, FASE

Michael Puchalski, MD, FASE

Miguel Quinones, MD, FASE

Peter Rahko, MD, FASE

David Rubenson, MD, FASE

Thomas Ryan, MD, FASE

Elaine Shea, ACS, RCS, RCCS, FASE

Douglas Shook, MD, FASE

William Stewart, MD, FASE

G. Monet Strachan, RDCS, FASE

Cvnthia Taub, MD, FASE

James Thomas, MD, FASE

Melissa Wasserman, RDCS, RCCS, FASE**

Neil Weissman, MD, FASE

PARTNER INVESTORS

Physicians \$500+ All others \$250+

Deborah Agler, ACS, RDCS, FASE

Michelle Bierig, MPH, RDCS, FASE

Lori Blauwet, MD, FASE

Meryl Cohen, MD, FASE Benjamin Eidem, MD, FASE

Dali Fan, MD, PhD, FASE

Peter Frommelt, MD, FASE

Aasha Gopal, MD, FASE

Frank Green, MD

Richard Grimm, DO, FASE

Thomas Harris, RDCS – In memory of Rose Marie

Harris. You gave to my world so lovingly.

Jeff Hill, BS, ACS, FASE

Aileen Houghton

Rachel Hughes-Doichev, MD, FASE

Brenda Khadije

H. Helen Ko, BS, ACS, RDMS, RDCS, RCCS, FASE

Christina LaFuria**

Howard Leong-Poi, MD, FASE

Anthony Magalski, MD, FASE

Jane Marshall, BS, RDCS, FASE

Susan Mayer, MD, FASE

Carol Mitchell, PhD, RDMS, RDCS, RVT, RT(R), ACS, FASE

Sharon Mulvagh, MD, FASE

Bernhard Mumm

Tasneem Naqvi, MD, FASE – In memory of my late father.

Alina Nicoara, MD, FASE

Charles Nyman, MBBCh

Roger On, MD

David Orsinelli, MD, FASE

Margaret Park, BS, ACS, RDCS, RVT, FASE

Matthew Parker, MD

Ayan Patel, MD, FASE

Michael Picard, MD, FASE

Thomas Porter, MD, FASE

Judy Rosenbloom, RDCS, FASE

Liza Sanchez, RCS, FASE Dipti Shah, RDCS, RVS

Breda Shernan

Stanton Shernan, MD, FASE

Nikolaos Skubas, MD, FASE Vincent Sorrell, MD, FASE

Madhav Swaminathan, MD, FASE

Binisha Thakkar – *In memory of Shil Patel*.

John Toptine, ACS, RCS, RDCS, FASE

Andrea Van Hoever

Mary Waiss, RDCS, BS, FASE

Kevin Wei, MD, FASE

Robin Wiegerink, MNPL

David Wiener, MD, FASE

and encouragement!

Ren Zhang, MD

Qiong Zhao, MD, PhD, FASE – In honor of Vera Rigolin, MD, FASE, my mentor when I was an Echo fellow in

NW. She is a great teacher, an expert and dedicated Echocardiographer, and a caring person. She has

been a role model for me during my academic career for the past ten years. I appreciate her always support

Karen Zimmerman, BS, ACS, RDCS (AE, PE), RVT, FASE

^{**}Denotes an ASE Foundation Sustainer

THANK YOU S

The ASE Foundation proudly recognizes and thanks these individuals for their leadership and support of the 2016 Annual Appeal. Every gift is meaningful. Every contribution makes a difference. Together, we will continue to make a world of difference in 2017.

ADVOCATE INVESTORS

Physicians \$250+ All others \$100+

Carolyn Altman, MD, FASE

Clara Angulo, BS, RDCS, RCS, FASE

Federico Asch, MD, FASE Piers Barker, MD, FASE Holly Bazarnick, RDCS

Marek Belohlavek, MD, PhD, FASE Kunal Bodiwala, MD, FASE

Paul Braum, RDCS, RCS, RVT, RVS, ACS, FASE

Michael Brook, MD, FASE Donica Bryant, BS, RDCS Benjamin Byrd, III, MD, FASE

Barry Canaday, MS, RN, RDCS, RCS, FASE

Anuj Desai

Holly Diglio, RCS, FASE Mary Alice Dilday** Gregory Ensing, MD, FASE

Brian Fey, BA, RDCS (AE/PE), ACS, FASE

Alan Finley, MD, FASE

Julius Gardin, MD, FASE - In memory of

Richard E. Kerber, MD, FASE, a wonderful physician,

echocardiographer and human being.

Audrey Gardner

Steven Goldstein, MD, FASE Beverly Gorman, RDCS**

Judy Hung, MD, FASE

Helen Hunt, MA

Jill Inafuku, BS, RDCS, RDMS, FASE

Kishor Joshi, AIA

Mary Etta King, MD, FASE Smadar Kort, MD, FASE

John Kovalchin, MD, FASE

Joe Kreeger, ACS, RCCS, RDCS, FASE

Oi Ling Kwan, BS, RDCS, FASE

Wyman Lai, MD, MPH, FASE

Hilary Lamb, MPA Melissa Layman

Bernardo Lombo Leo Lopez, MD, FASE

G. Burkhard Mackensen, MD, PhD, FASE

Brian Malm, MD, FASE

Judy Mangion, MD, FASE Randolph Martin, MD, FASE Michael Mastela, MSEE

Philip McDuffee, RDCS Debbie Meyer

Douglas Misch**

Anita Moon-Grady, MD, FASE G. Wayne Moore, BSC, MBA, FASE

Victor Mor-Avi, PhD, FASE

Kathleen Munson, RDCS, RVT, RDMS, NT – In honor of Vivian R. Munson & Marian Balsiger. Beloved mother and grandmother who had no money to fight their

cardiac disease.

Raymond Musarra, RDCS, RCS, FASE**

Ankitkumar Patel

Daxa Patel

Hina Patel

Riti Patel, MD, FASE

Andy Pellett, PhD, RCS, RDCS, FASE

Angie Porter

Bernadette Richards, RDCS, FASE

Diana Rinkevich, MD Jose Rivera, RCS, CPT Jack Rychik, MD Angela Saca, RVT, RCS

Stephen Sawada, MD

Gregory Scalia, MBBS, FASE Veronica Schmer, MD

Partho Sengupta, MBBS, MD, DM, FASE

Lorna Siegal

Timothy Slesnick, MD, FASE Roman Sniecinski, MD, FASE Neha Soni-Patel, BS, RDCS, FASE Shubhika Srivastava, MD, FASE

Rekha Tailor

Mark Taylor, MD, FASE

Dongngan Truong, MD

Thomas Van Houten, MPH, RDCS, FASE

Susan Wilansky, MD, FASE Carol Wilson, RDCS, FASE Luciana Young, MD, FASE

Jian Zhang

ASSOCIATE INVESTORS

Physicians & All others \$50+

Amna Kuna Abdelkarim, RDCS Theodore Abraham, MD, FASE

Cyril Abrams – In honor of Dosher Memorial Hospital, Southport, NC.

Leon Gerardo Aello Reyes, MD

Alphonse Ambrosia

Jayashri Aragam, MD, FASE

Janine Arruda, MD

Jeffrey Astbury, MD, FASE

Farah Atallah-Lajam

Kimberly Ayers, RDCS

Ana Barac, MD, PhD

George Barbier, MD, FASE

Mitchell Baruchin, MD, FASE

Harald Becher, MD, PhD

Judith Becker, MD

Daniel Blanchard, MD, FASE

Alvin Stephen Blaustein, MD

Joan Briller, MD, FASE Jeffrey Buetikofer, MD Colleen Cailes

Abraham Caplivski, MD – *In memory of Abraham*

Caplivski, MD, by his family.

Mary Carroll, RT

Elena Castillo

John Checton, MD

Stacy Cheetham, MPA

Jan Claessens, MD

Frederick Cobey, MD, FASE

Frederman Concepcion, MD

Timothy Cordes, MD

Elizabeth Crawford, RDCS, AE, PE, FE, FASE

Jacob Dal-Bianco, MD, FASE

Jeanne DeCara, MD, FASE

Anthony DeMaria, MD, FASE

Sibel Enar, MD, FASE

Maryam Esmaeilzadeh, MD, FASE

Harvey Feigenbaum, MD, FASE

Luiz Ferlante, MD

David Forst, MD, FASE

Lenora Frey, RDCS, CCT, RCT Anthony Gargiulo, RDCS, FASE

Volker Gerling, MD

Jose de Jesus Gonzalez-Fernandez, MD

Deepa Gopal, MD

Robi Goswami, MD, FASE

Jose Luis Gutierrez-Bernal, MD

Pedro Gutierrez-Fajardo, MD, PhD, FASE

Zina Hajduczok, MD

Gunnar Hansen

Alison Hayes, MD

James Heinsimer, MD

Stephen Heitner, MD, FASE

Robin Horn, MD, FASE

Langi Hua, RDCS, FASE

Geilan Ismail, HCMBA, MD

Vidyasagar Kalahasti

Cathy Kerr, CAE

Esther Kim, MD, MPH, RPVI, FASE

Kyle Klarich, MD, FASE

Claudia Korcarz, DVM, RDCS, FASE

Roberto Lang, MD, FASE Steve Leung, MD, FASE

Jennifer Liu, MD, FASE

Continues on next page >>>

**Denotes an ASE Foundation Sustainer

THANK YOU

The ASE Foundation proudly recognizes and thanks these individuals for their leadership and support of the 2016 Annual Appeal. Every gift is meaningful. Every contribution makes a difference. Together, we will continue to make a world of difference in 2017.

ASSOCIATE INVESTORS continued

Christopher Longnecker Hi Ly, BS, RDCS, RVT Alan Mahrenholz, PhD Angela Malone, RDCS, RVT

Kelly McGregor

Elizabeth McIlwain, MHS, RCS, FASE

Amish Mehta, MD, FASE John Menzies, MD Cheryl Moore Jacobo Moreno Garijo Rajesh Movva, MD Monica Mukherjee, MD

Dakshina Murthy, MD, FASE

Kaar Naff, RCS Chandra Oiha

Robert Olszewski, MD. PhD Sheela Pai Cole, MD Ira Parness, MD, FASE

Ashvin Patel, MD

Daniel Patton, MD

Maria Pernetz, RDCS, RVT, RCCS, FASE

Colin Petko, MD, FASE Andie Piddington**

Sorin Pislaru, MD, PhD, FASE

Cristina Pislaru Sarah Plummer

Athena Poppas, MD, FASE Gregg Pressman, MD, FASE Harry Rakowski, MD, FASE Muhammad Raza, MD Bryan Ristow, MD, FASE Anita Sadeghpour, MD, FASE Thriveni Sanagala, MD, FASE Gonzalo Saravi, MD, FASE

Marielle Scherrer-Crosbie, MD, PhD, FASE

Franklin Schneider. MD. FASE James Seward, MD, FASE

Sanjiv Shah

Giulia Sheftel, MD, FASE

Robert Silverberg, MD

Aldona Siwinska, MD

Ana Sjaus

Kirk Spencer, MD, FASE

Nicola Stanley Robert Swift, MD Karen Texter, MD Maureen Tonge, RDCS Wendy Tsang, MD

Lisa Webb, RCS, RDCS, FASE Richard Weiss, MD, FASE

Gretchen Wells, MD - In memory of A. M. Nomeir, MD.

Thank you, Sir.

Arthur Weyman, MD, FASE Lynne Williams, MBBCh, PhD Edward Williams, MD Kanoe Williams

Christoph Winkler, MD Michael Wise

**Denotes an ASE Foundation Sustainer

ASE FOUNDATION MISSION STATEMENT:

The ASE Foundation provides support for education, research, quality improvement, and professionalism for ASE members and the larger community of healthcare providers, and patients for whom cardiovascular ultrasound is essential.

As a 501(c)(3) nonprofit organization, contributions made to the ASE Foundation are tax deductible to the fullest extent of the law. This list reflects all donations of \$50 or more made to the 2016 Annual Appeal between 1/1/2016 and 12/31/2016. A complete list of all 2016 Annual Appeal donors can be found at ASEFoundation.org.

We strive to be accurate and complete, but errors occasionally occur. Your assistance in bringing any inaccuracies to our attention is greatly appreciated.



American Society of Echocardiography 2100 Gateway Centre Boulevard Suite 310 Morrisville, NC 27560 NON PROFIT ORG US POSTAGE PAID RALEIGH, NC PERMIT #1854

